

# FasTie<sup>®</sup>

Quick Ejector Tie-In System

- Couplers & Pull Studs
- Ejector Bars
- Center Adapters
- Accessories



phone: 800-521-0546 • fax: 800-505-3299 email: sales@pcs-company.com • www.pcs-company.com

# **Table of Contents**



FasTie® Quick Ejector Tie-in System	3
FasTie® 1" Components	4
FasTie® Accessories	5
FasTie® 1" Accessories	.6
FasTie® 1-3/8" & 2" Components & Accessories	.7
FasTie® Installation Examples	8-8
FasTie® Specifications & References	10
Retrofit existing ejection system with FasTie®	11

# FasTie® Quick Ejector Tie-in System



#### **Description & Use**

In an injection molding press, the FasTie® system quickly "ties- in" the mold ejector plate to the press ejection system, dramatically reducing mold change time. The greatest time savings are realized in presses where space is limited and the ejector system is difficult to tie in using solid knock-out bars.

The FasTie® coupler may be permanently mounted to the press ejector plate. The quick-connect locking mechanism in the coupler snaps mechanically onto the mold-mounted Pull Stud during mold installation.

To release the ejectors, apply shop air to the coupler. The coupler opens to release the Pull Stud, disconnecting the press and tooling ejector plates. The coupler remains in the open position, ready for a new mold to be set.

For multiple ejector locations, an air manifold is recommended to release all couplers simultaneously. See inside catalog pages for installation examples. The FasTie<sup>®</sup> couplers and Pull Studs are available in 3 sizes to suit various applications: 1", 1-3/8" and 2" depending on the press size & knockout quantity *(refer to page 8)* for details.

#### Features & Benefits

- FasTie® installs easily into existing tapped holes, no additional machining is required.
- FasTie® reduces mold setting time by quickly uncoupling, plus there are no loose parts to stow.
- FasTie® remains coupled during mold cycling for increased "tie-in" reliability and reduced wear.
- SpeedBar® adjustable ejector bar changes length quickly without tools [±1/2"(12.7mm) from nominal in .006"(.15mm) increments1.\*
- SpeedBar® saves molders time and cost of machining individual ejector bars to fit different molds.\*

\*1-inch only



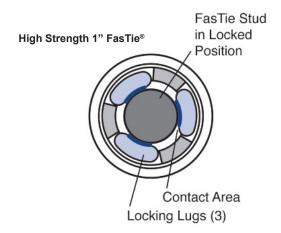
FasTie<sup>®</sup> Couplers U.S. Patent No. 6,379,072

# FasTie® 1" Components



### FasTie® Coupler Bearing Surface Cross-Section

High Strength Coupler Design employs three locking lugs, dramatically increasing the load-bearing surface area of the components.



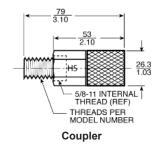
## High Strength FasTie® Couplers & Pull Studs

Center knock-out, multiple and high speed ejection indicate the need for High-Strength FasTie® Couplers and Pull Studs.

**Note:** Do not use High-Strength 1" FasTie® Couplers in combination with original 1" version. Damage to couplers will result. High-Strength Couplers and Pull Studs are longer than the original 1" parts, and are **not** to be used in combination with Original Couplers and Pull Studs.

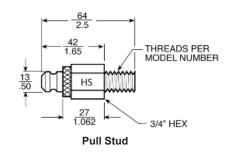
FasTie® 1" Coupler

Part Number	Thread Size
FTFHS-50	1/2-13
FTFHS-63	5/8-11
FTFHS-M12	M12 X 1.75
FTFHS-M16	M16 X 2



FasTie® 1" Pull Stud

Part Number	Thread Size
FTMHS-38	3/8-16
FTMHS-50	1/2-13
FTMHS-63	5/8-11
FTMHS-M12	M12 X 1.75
FTMHS-M16	M16 X 2
FTMHS-M20	M20 X 2.5



4

# FasTie® Accessories



#### Additional parts to aid installation and use:

#### Speed Bar®

The SpeedBar® Adjustable Length Ejector Bar changes length without tools  $\pm 1/2$ " in increments of .006". Air passes through the bar for air hook-up at the back of the press ejector plate.

Note: Only available for 1" FasTie® System



Speed Bar® U.S. Patent No. 6,315,514

#### **Fixed Length Ejector Bar**

The Fixed Length Ejector Bar provides an air passage to the back of the press ejector plate. Several lengths are available with one blank end for onsite finishing.

Note: Only available for 1" FasTie® System



Fixed Length Ejector Bar

### Center Ejector Bar & Center Adapter

The Center Ejector Bar and Center Adapter provide an air passage in front of the press ejector plate for center knockout. Also use for multiple knockouts.

Note: Center Ejector Bar only available for 1" FasTie® System



Center Ejector Bar



Center Adapter

#### Air Manifold

The Air Manifold splits single air supply into four circuits to aid air connection. Comes with 1/8" diameter tubing and pneumatic connectors.



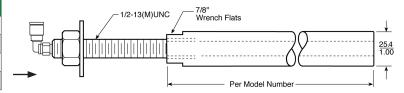
Air Manifold

# FasTie® 1" Accessories



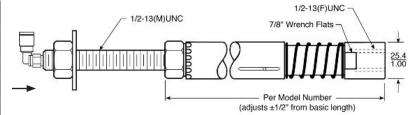
## Fixed Length Ejector Bar®

Part Number	Length
FTBB-50-8	8"
FTBB-50-10	10"
FTBB-50-12	12"
FTBB-50-14	14"



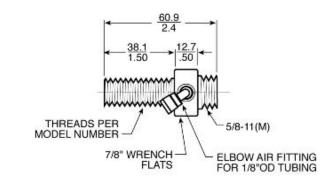
### Speed Bar® Adjustable Ejector Bar

Part Number	Length	Part Number	Length
SBAB-50-6	6"	SBAB-50-11	11"
SBAB-50-7	7"	SBAB-50-12	12"
SBAB-50-8	8"	SBAB-50-13	13"
SBAB-50-9	9"	SBAB-50-14	14"
SBAB-50-10	10"		



### **Center Adapter**

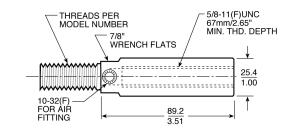
Part Number	Thread Size
FTCA-63	5/8-11
FTCA-M12	M12 x 1.75
FTCA-M16	M16 x 2
FTCA-M20	M20 x 2.5



#### **Center Bar**

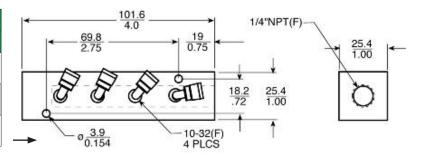
Part Number	Thread Size
FTCA-63-63*	5/8-11
FTCA-M16-63*	M16 x 2

<sup>\*</sup>Use with FTFHS-63 only



#### Air Manifold

Air Manifold FTAM-100 Part List		
Qty Description		
1	FTAM-100 (Air Manifold)	
4	FTPF-2 (1/8" elbow pneumatic fitting)	
4	FTT-125 (Ø1/8" x 4ft nylon tubing)	
6	1	

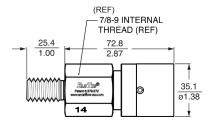


# FasTie<sup>®</sup> 1-3/8" & 2" Components & Accessories



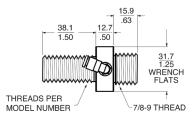
FasTie® 1-3/8" Coupler

Part Number	Thread Size
FTF1.4-63	5/8-11
FTF1.4-75	3/4-10
FTF1.4-M16	M16 x 2
FTF1.4-M20	M20 x 2.5



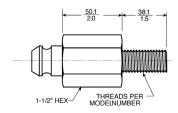
FasTie® 1-3/8" Center Adapter

Part Number	Thread Size
FTCA1.4-63	5/8-11
FTCA1.4-75	3/4-10
FTCA1.4-M16	M16 x 2
FTCA1.4-M20	M20 x 2.5



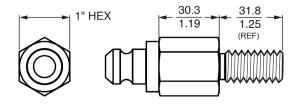
FasTie® 2" Pull Stud

Part Number	Thread Size
FTM2-63	5/8-11
FTM2-75	3/4-10
FTM2-M16	M16 x 2
FTM2-M20	M20 x 2.5



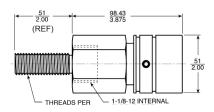
#### FasTie® 1-3/8" Pull Stud

Part Number	Thread Size
FTM1.4-50	1/2-13
FTM1.4-63	5/8-11
FTM1.4-75	3/4-10
FTM1.4-M16	M16 x 2
FTM1.4-M20	M20 x 2.5



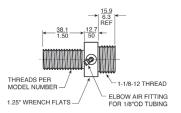
FasTie® 2" Coupler

Part Number	Thread Size
FTF2-63	5/8-11
FTF2-75	3/4-10
FTF2-M16	M16 x 2
FTF2-M20	M20 x 2.5



FasTie® 2" Center Adapter

Part Number	Thread Size
FTCA2-75	3/4-10
FTCA2-M16	M16 x 2
FTCA2-M20	M20 x 2.5



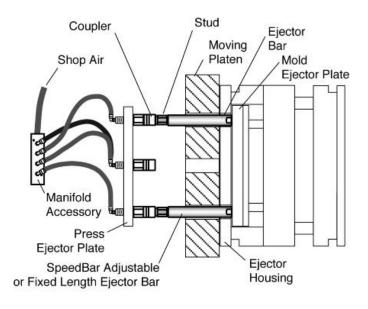
Ejector bars for 1-3/8" & 2" FasTie's are available as special orders. Contact your representative for information.

# FasTie® Installation Examples



#### Typical Application for 2 or 4 Ejector Positions

This setup is designed for custom molders who use a variety of injection molds with different ejector patterns and ejector strokes.



Couplers are installed next to the Press Ejector Plate. Pull Studs are placed at the end of the mold-mounted ejector bars for easy removal. Molds are changed quickly without accessing the back of the Press Ejector Plate.

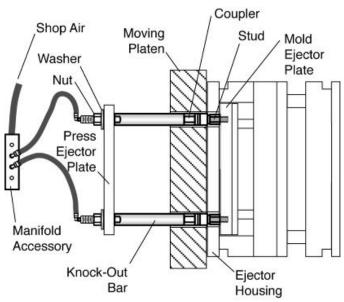
For example, a press with 4 ejector positions may be running molds using only the horizontal positions, but the next mold may need the 2 vertical ejector positions. Ejector housing shown is 1.062" thick.

The Air Manifold supplies air to the end of each ejector bar for simultaneous coupler release.

PART LIST		
Qty	Part	
2 or 4	FasTie <sup>®</sup> Pull Stud	
2 or 4	FasTie® Coupler	
2 or 4	Fixed Length Ejector Bars or SpeedBar® Adjustable Length Bars	
1	Air Manifold with tubing	

#### Alternate Application for 2 or 4 Ejector Positions

This setup is designed for captive molders, or shops with tools using a standard ejector stroke.



Couplers are located at the end of the ejector bars mounted to the press ejector plate. Pull Studs are mounted to each mold in storage. Ejector connection is made without changing ejector bars. Ejector housing shown is 1.062" thick.

The Air Manifold supplies compressed air to the end of each ejector bar for simultaneous coupler release. Fixed length bars are finished on site, cut to length and tapped with 1/2-13 female thread.

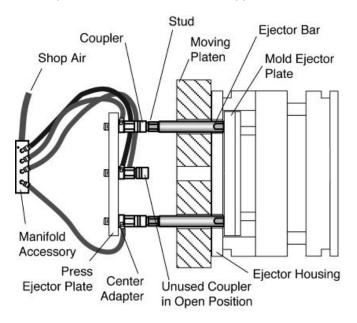
PART LIST		
Qty	Part	
2 or 4	FasTie® Pull Stud	
2 or 4	FasTie® Coupler	
2 or 4	Fixed Length Ejector Bars or SpeedBar® Adjustable Length Bars	
1	Air Manifold with tubing	

# FasTie® Installation Examples



#### **Alternate Application for 2 or 4 Ejector Positions**

This setup is used where there is limited access to the back of the Press Ejector Plate. Custom molders using smaller presses will benefit from this application.



Couplers are installed next to the Press Ejector Plate. Pull Studs are placed at the end of the mold-mounted ejector bars for easy removal. Molds are changed quickly without accessing the back of the Press Ejector Plate.

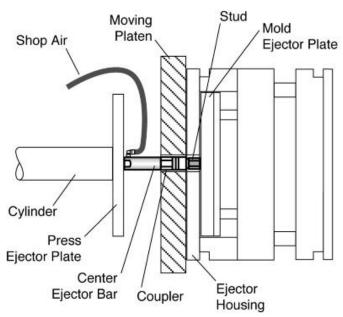
For example, a press with 4 ejector positions may be running molds using only the horizontal positions, but the next mold may need the 2 vertical ejector positions. Ejector housing shown is 1.062" thick.

The Air Manifold supplies air to the mold side of the Press Ejector Plate with the use of adapters.

PART LIST		
Qty	Part	
2 or 4	FasTie® Pull Stud	
2 or 4	FasTie <sup>®</sup> Coupler	
2 or 4	Fixed Length Ejector Bars or SpeedBar® Adjustable Length Bars	
1	Air Manifold with tubing	

### **Center Ejector Position**

For small presses with a center ejector, replace the cylinder bolt with a Center Ejector Bar and FasTie® coupler.



Center Ejector Bar and Coupler are installed into the Press Ejector Plate, with the Coupler attached to the end. Pull Stud is installed in the Mold Ejector Plate. Molds are changed quickly without accessing the back of the Press Ejector Plate. Ejector housing shown is 1.062" thick.

Shop air is supplied to the side of the center adapter. No Air Manifold is needed. Fully-threaded Center Ejector Bar may be shortened to proper length on-site. In many small machines, there may not be room for an ejector bar.

PART LIST		
Qty Part		
1	FasTie® Pull Stud	
1	FasTie® Coupler	
1	Center Ejector Bar	

# FasTie® Specifications & References



### **Specifications**

Maximum Operating Temperature 300°F (149°C)

Air Pressure range 80 - 100 psi

Pull Stud material Hardened Steel

Ejector Bar and Coupler material High Strength Steel

Threaded Pull Studs 87 Alloy or Comparable

Air Manifold material Anodized Aluminum

Air Tubing material 1/8" OD Nylon

# **Press Requirements**

	Coupler Size		
	1"	1-3/8"	2"
Platen thru hole min.	Ø1.063"	Ø1.45"	Ø2.063"
	Ø27mm	Ø36.8mm	Ø52.4mm
Ejector plate thru hole min.	Ø0.512"	Ø0.641"	Ø0.765"
	Ø14mm	Ø16.5mm	Ø19.4mm
Ejector force per coupler max.	2.5 tons	5.5 tons	7.5 tons

### Recommended FasTie® Size per Press Size & Knockout Qty.

Knockout Quantity			
Press Tonnage	1 (Center)	2	4
0-250	1" HS	1" HS	1" HS
250-500	1-3/8"	1" HS or 1-3/8"	1" HS or 1-3/8"
500-750	2"	1-3/8" or 2"	1-3/8" or 2"
750-1000	2"	1-3/8" or 2"	1-3/8" or 2"
1000+	Do not use	2"	2"

PART LIST		
Qty Part		
1	FasTie® Pull Stud	
1	FasTie® Coupler	
1	Center Ejector Bar	

# Retrofit Existing Ejection System with FasTie®



### **Determine New Ejector Bar Length**

To determine new ejector bar length:

- Identify length of current solid ejector bar (Figure 1)
- Select connected Fastie® Length from table below
- Subtract connected FasTie® Length from current solid ejector bar length
- Subtract center adapter length if needed
- Result is new FasTie® ejector bar length (Figure 2)

Connected FasTie® Lengths			
Description	Part Number	"X" Length	
High Strength 1" FasTie	FTFHS-xx & FTMHS-xx	3.162" / 80.3mm	
1-3/8" FasTie	FTF 1.4-xx & FTM 1.4-xx	4.300" / 109.2 mm	
2" FasTie	FTF2-xx & FTM2-xx	5.875" / 149.2mm	




Figure 1

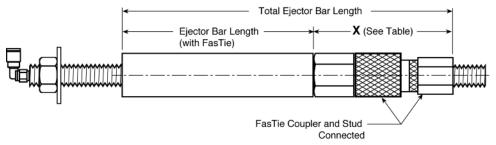


Figure 2



phone: 800-521-0546 • fax: 800-505-3299 email: sales@pcs-company.com • www.pcs-company.com